
3M[™] Pak 100 L/E Pinless Header

 $.100" \times .100"$ Straight, 4-Wall

3000 Series



- Optional ejector latches
- Shrouded to minimize physical and chemical pin damage
- Special holes secure pinless header to back panel
- Mounting holes to further secure header to board
- Stand-off height allows for one layer wire wrap
- See the Regulatory Information Appendix (RIA) in the "RoHS compliance" section of www.3Mconnectors.com for compliance information

Date Modified: May 22, 2012

TS-0161-B Sheet 1 of 5

Physical

Insulator:

Material: Glass Filled Polyester (PBT)

Flammability: UL 94V-0 Color: Gray

Marking: 3M Logo, Part Identification Number and Orientation Triangle

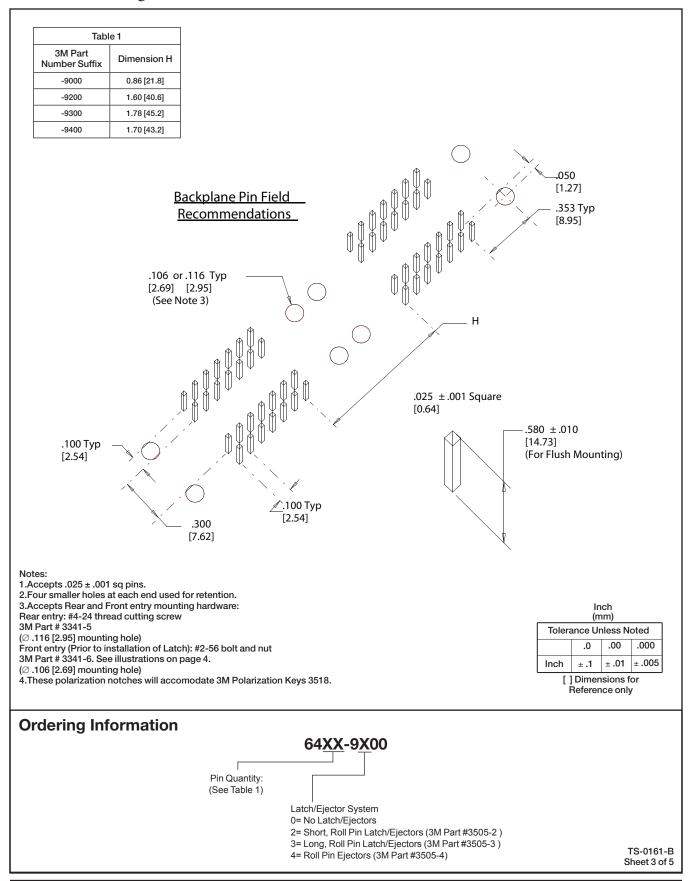
*RoHS = Directive 2002/95/EC, Restriction of the Use of Certain Hazardous Substances in Electrical and Electronic Equipment "RoHS compliant" means that the product or part does not contain any of the following substances in excess of the following proposed maximum concentration values in any homogeneous material (unless exempt under RoHS): (a) 0.1% (by weight) for each of lead, mercury, hexavalent chromium, polybrominated biphenyls or polybrominated diphenyl ethers; or (b) 0.01% (by weight) for cadmium.

UL File No.: E68080

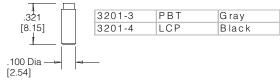
 $.100" \times .100"$ Straight, 4-Wall

Table 1 Pin Quantity Number A B D 20 6420 1.76 [44.8] 1.605 [40.77] 1.21 [30.7] 26 6426 2.06 [52.4] 1.905 [48.39] 1.51 [38.3] 34 6434 2.46 [62.6] 2.305 [58.55] 1.91 [48.5] 40 6440 2.76 [70.2] 2.605 [66.17] 2.21 [56.1] 50 6450 3.26 [82.9] 3.105 [78.87] 2.71 [68.8] OB D
Quantity Number A B D 20 6420 1.76 [44.8] 1.605 [40.77] 1.21 [30.7] 26 6426 2.06 [52.4] 1.905 [48.39] 1.51 [38.3] 34 6434 2.46 [62.6] 2.305 [58.55] 1.91 [48.5] 40 6440 2.76 [70.2] 2.605 [66.17] 2.21 [56.1] 50 6450 3.26 [82.9] 3.105 [78.87] 2.71 [68.8]
Number A B D
26 6426 2.06 [52.4] 1.905 [48.39] 1.51 [38.3] 34 6434 2.46 [62.6] 2.305 [58.55] 1.91 [48.5] 40 6440 2.76 [70.2] 2.605 [66.17] 2.21 [56.1] 50 6450 3.26 [82.9] 3.105 [78.87] 2.71 [68.8]
34 6434 2.46 [62.6] 2.305 [58.55] 1.91 [48.5] 40 6440 2.76 [70.2] 2.605 [66.17] 2.21 [56.1] 50 6450 3.26 [82.9] 3.105 [78.87] 2.71 [68.8] 08 [2.0]
40 6440 2.76 [70.2] 2.605 [66.17] 2.21 [56.1] 50 6450 3.26 [82.9] 3.105 [78.87] 2.71 [68.8]
50 6450 3.26 [82.9] 3.105 [78.87] 2.71 [68.8]
.08 [2.0] .08 [2.0] .08 [2.0] .07 [10.77] .09 [25.7] .010 [10.77] .09 [25.7] .010 [25.7] .
.08 [2.0]
leader with Short Ejector/Latch Long Ejector/Latch for Ejector Only Ejector/Latch for 3M Sockets without Strain Relief Strain Relief Strain Relief Ejector is a Nickel plated Zinc Alloy casting.
[.79] (See Note 1 & 2) See Note 1 [2.54] Position 1 Position 1 Position 1 A
Position 1 Orientation Triangle See Note 4 -21
2X .10 [2.5] <u>Section A-A</u>

 $.100" \times .100"$ Straight, 4-Wall



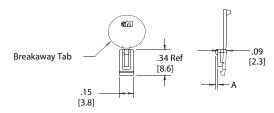
Polarizing Post



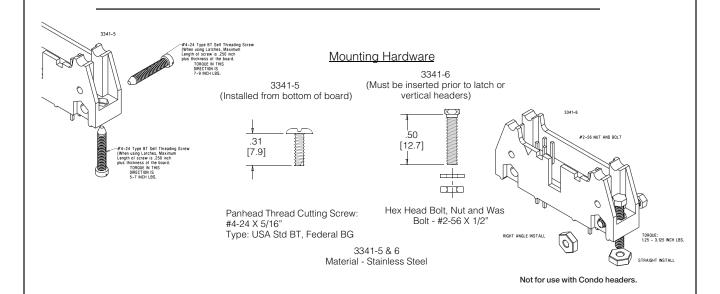
Note: Insert Post into one mounting hardware hole on bottom of header. Set post to protrude .115" [2.92]

Polarizing Keys

			Dim A
N3518	LCP	Black	.02
3518	PBT	Gray	.02



Note: #2216 B/A Scotchweld can be used to adhere keys.



TS-0161-B Sheet 4 of 5

Important Notice All statements, technical information, and recommendations related to 3M's products are based on information believed to be reliable, but the accuracy or completeness is not guaranteed. Before using this product, you must evaluate it and determine if it is suitable for your intended application. You assume all risks and liability associated with such use. Any statements related to the product which are not contained in 3M's current publications, or any contrary statements contained on your purchase order shall have no force or effect unless expressly agreed upon, in writing, by an authorized officer of 3M. Warranty; Limited Remedy; Limited Liability. This product will be free from defects in material and manufacture for a period of one (1) year from the time of purchase. 3M MAKES NO OTHER WARRANTIES INCLUDING, BUT NOT LIMITED TO, ANY IMPULED WARRANTY OF MERCHANTABILITY OR FITNESS FOR A PARTICULAR PURPOSE. If this product is defective within the

warranty period stated above, your exclusive remedy shall be, at 3M's option, to replace or repair the 3M product or refund the purchase price of the 3M product. Except where prohibited by law, 3M will not be liable for any indirect, special, incidental or consequential loss or damage arising from this 3M product, regardless of

3M is a trademark of 3M Company.

Please recycle. Printed in USA.

RIA-2217B-E

© 3M 2012. All rights reserved.

the legal theory asserted.

6801 River Place Blvd. Austin, TX 78726-9000

www.3Mconnectors.com

U.S.A. 1-800-225-5373

3M Electronics Solutions Division