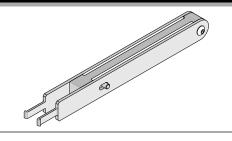


**Extractor Tool** 

# **Application Tooling Specification Sheet**



Order No. 63824-3000

## **FEATURES**

This tool is designed to unlock the 171228-0002 TPA from the 31567 series Headers.

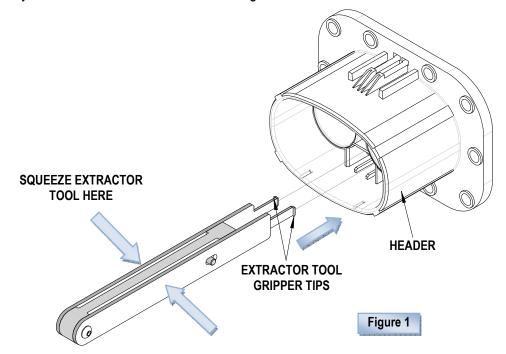
## **SCOPE**

Products: TPA, HVIL EPIC 200 171228-0002 for Imperium 31567 Series Headers.

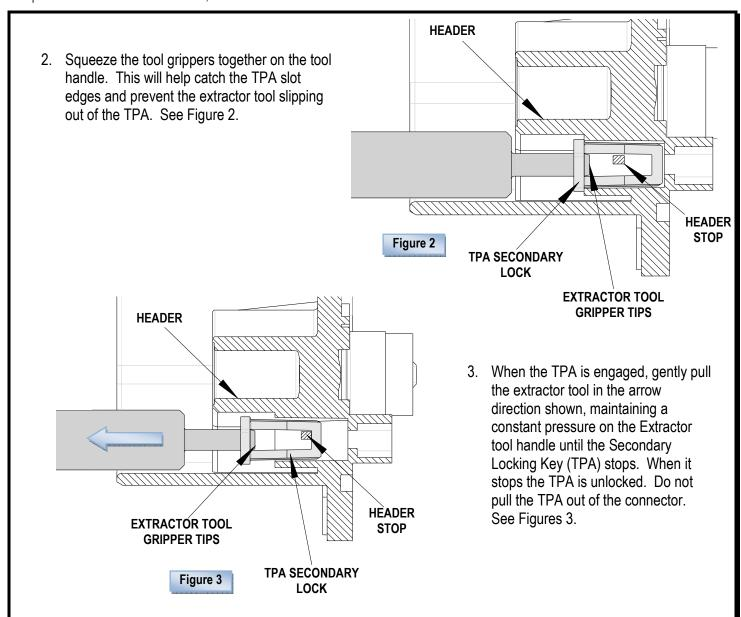
| TPA Order No. | Series No.    | Header Order No. |             |             |             |             |             |
|---------------|---------------|------------------|-------------|-------------|-------------|-------------|-------------|
| 171228-0002   | Header        | 31567-1000       | 31567-2000  | 31567-3000  | 31567-3001  | 31567-3002  | 31567-3003  |
|               | 31567         | 31567-3004       | 31567-3005  | 31567-3006  |             |             |             |
|               | Main Assembly | 171467-1000      | 171467-1001 | 171467-1002 | 171467-1003 | 171467-1004 | 171467-1005 |
|               | 171467        | 171467-1006      |             |             |             |             |             |

#### **OPERATION**

1. Line up the Extractor Tool to the 2 slots on the Secondary Locking Key (TPA), squeeze the tool gripper tips if necessary to insert the tool into the TPA. See Figure 1.



Doc No. ATS-638243000 Release Date: 03-07-13 Revision: A Revision Date: 03-07-13



Molex does not offer repair parts for Extractor Tools due to the inexpensive nature of these tools.

**CAUTION**: This extractor tool should be used to extract the TPA only. Using it for unintended purposes may cause injury or damage to parts. Be careful not to damage the TPA slots.

#### **Contact Information**

For more information on Molex application tooling please contact Molex at 1-800-786-6539.

Visit our Web site at http://www.molex.com

Doc No. ATS-638243000 Release Date: 03-07-13 Revision: A Revision Date: 03-07-13